

Words to Deeds September 2024

Presented by Latonya S. Harris Research Scientist



Mental Health Services
Oversight & Accountability Commission

In 2004, voters passed **Proposition 63**, which created the **Mental Health Services Act (MHSA)** and the **Mental Health Services Oversight and Accountability Commission (MHSOAC).**

The MHSA called for driving transformational change in public and private behavioral health systems to reduce negative outcomes.



The MHSOAC initiated a *Criminal Justice* and *Mental Health Project* to develop statewide recommendations to prevent people with mental health challenges from becoming involved with criminal justice systems.



Criminal Justice and Mental Health Project Timeline

2016

MHSOAC launched a review of policies, practices, and approaches; and developed an action agenda for improving outcomes and reducing mental health consumers involved in the criminal justice system

2017

MHSOAC adopted the **Together We Can** report.

2018

Commission received authorization for \$5 million in state funding to develop the Innovation Incubator and work with counties to carry out the report's recommendations.



Criminal Justice and Mental Health Project

Timeline

2017-2019


Criminal justice data linkage commences (2017) and findings released (2019) demonstrating consumers of Full-Service Partnerships showed reduced criminal justice involvement up to a year after receiving FSP services.

2019-2020

MHSOAC sponsored the Data Driven Recovery Project (DDRP)-"individualized set of analytic tools to identify county programmatic and innovations through system mapping and improving data resources that connect across agencies."

2020

Data Dashboard published where users can examine Criminal Justice Linkage Project data and outcomes by county and demographics (age, race/ethnicity, sex).




CJMH Project: Together We Can Report

Key Recommendations

1 California's mental health agencies, in partnership with law enforcement and others, should have a *comprehensive prevention-focused plan* that reduces the incarceration of mental health consumers in their communities.


2 The Board of State and Community Corrections should facilitate a collaborative effort with counties to *identify, develop, and deploy services and strategies that improve outcomes for mental health consumers in jail*, including universal screening for mental health needs at booking and enhanced training for custody staff.



CJMH Project: Together We Can Report

Key Recommendations


- **3** To reduce the backlog of people found incompetent to stand trial, California must *maximize diversion from the criminal justice system*. For people who cannot be diverted and are found incompetent to stand trial, the state and counties should expand options for restoring competency.
- **4** The Council on Criminal Justice and Behavioral Health should fortify its efforts to *champion collaboration among state agencies to support local prevention and diversion* of mental health consumers from the criminal justice system.



CJMH Project: Together We Can Report

Key Recommendations

- **5** The California Health and Human Services Agency should reduce or eliminate barriers so that *data and information technology are used to drive decision-making, identify service gaps, and guide investments in programs* to reduce the number of people with mental health needs in the criminal justice system.
- 6 The State, in partnership with the counties, should expand technical assistance resources to increase cultural competence, improve cross-professional training, increase the use of data and evaluation, and advance the dissemination of best practices, including community-driven and evidence-based practices



CJMH Project: Data Linkage Project

Goal:


Understand the impact of FSP program participation on criminal justice involvement.

What:

Mental health client data from the Full-Service Partnership (FSP) program were linked with arrest data from the Department of Justice for years 2007-2016.

Results:

There was a dramatic reduction in arrest rates for clients who had received intensive FSP mental health services across demographic subgroups, and across most counties.







Situation

We wanted to see if programs funded by the MHSA contributed to lower arrests rates.



Solution

We pulled the Department of Justice (DOJ) data and matched it with Full Service Partnership (FSP) participation to assess impact.



Impact

The data showed a strong correlation between receiving robust mental health services and decreased arrests. People who had multiple arrests had the most significant results, lowering their arrest rates by nearly 69%.

Next Steps

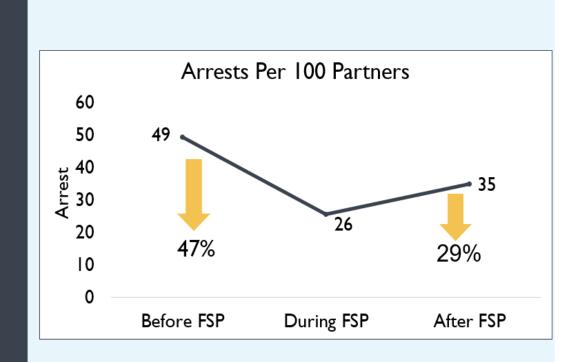
With these insights we launched the **Data Driven Recovery Project,** connecting programs and counties with one another to share learnings from their experiences in order to improve outcomes.



CJMH Project: Data Linkage Project Results

Change in Arrest Rate for All FSP

- Arrest rate declined by 47% from before to during FSP.
- Arrest rate declined by 29% from before to after FSP.





CJMH Project: Data Linkage Project Results

Arrest Rates by Criminal Justice Involvement

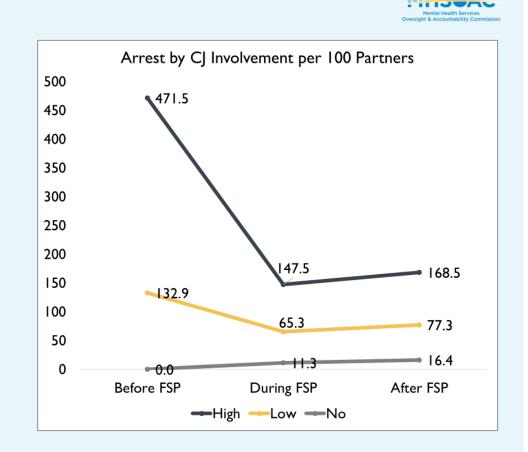
Partners were classified as No (0 arrest), Low (1-2 arrests) or High Criminal Justice (CJ) Involvement (3+ arrests) according their before enrollment arrest history.


High CJ Involvement

- Arrest rate declined by 69% from before to during FSP.
- Arrest rate declined by 64% from before to After FSP.

Low CJ Involvement

- Arrest rate declined by 51% from before to during FSP.
- Arrest rate declined by 42% from before to After FSP.






CJMH Project: Data Linkage Project Results

Additional findings:

- Decrease in arrests at one-year post-FSP occurred:
 - In **most** counties (varied)
 - Across all demographic groups: age, sex, race/ethnicity (varied)
 - Among those with a homeless designation
- Arrest rate decline greatest for those with highest level pre-FSP arrests

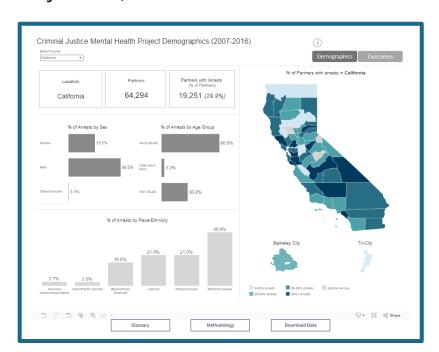


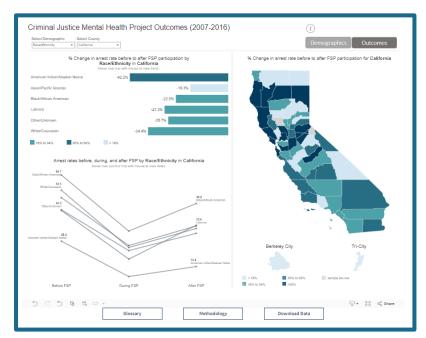
CJ Data Linkage Project: Data Dashboard


 Results were posted to a data dashboard so that users can explore results of Criminal Justice Data Linkage by county and demographics (age, race/ethnicity/, sex).

https://mhsoac.ca.gov/transparency-suite/criminal-justice/









Next Steps

- **Updated data** to assess recent trends and effects.
- Examine effects of FSP participation on
 - **types** of arrests severity.
 - on arrests **beyond** one year.
- Examine effects of types of FSP programs/length of FSP partnerships on arrests.
- Examine effects of clients who have community supervision.
- Analysis of effects of **community** and **other mental health** services on arrests.
- Prop 1 related: Support the development of criminal justice and mental health metrics.

